# Infection Control in Residential Care Facilities

Ohio Administrative Code Changes

May 13, 2025

#### Darcie Anderson, MSN, RN

Provider Resources and Education Program (PREP) Bureau of Survey and Certification

#### Autumn Marcum, RN, SWOC

Healthcare-Associated Infections and Antimicrobial Resistance (HAI/AR) Program Bureau of Infectious Diseases



#### Agenda

- Changes to State of Ohio rules and laws for infection control (effective July 12, 2024).
- Elements of an infection prevention and control plan.
- Outbreak management.
- Infection prevention and control auditing.
- Bureau of Survey and Certification (BOSC) statistics and common findings with potential solutions.



# **Learning Objectives**

- Identify the 2024 changes in the Ohio Administrative Code regarding infection control.
- Identify guidelines to help you meet the infection control rules and laws.
- Identify the BOSC expectations of the facility regarding infection control.
- Using citation finding and solution examples, learners will be able to identify gaps and determine opportunities for their residential care facility to improve infection control.



#### Learner Outcome

Desired learner outcome: 100% of the learners will selfreport increased knowledge regarding infection control in residential care facilities.



#### Acronyms

- Association for Professionals in Infection Control and Epidemiology (APIC).
- Blood Assay for *Mycobacterium Tuberculosis* (BAMT).
- Bureau of Infectious Diseases (BID).
- Bureau of Survey and Certification (BOSC).
- Centers for Disease Control and Prevention (CDC).
- Infection Prevention and Control (IPC).

- Infection Preventionist (IP).
- Multidrug-resistant Organism (MDRO).
- Ohio Administrative Code (OAC).
- Ohio Department of Health (ODH).
- Ohio Revised Code (ORC).
- Personal protective equipment (PPE).
- Tuberculosis (TB).
- Water Management Program (WMP).



# Ohio Administrative Code & Ohio Revised Code Regarding Infection Control



#### OAC 3701-16-08(A) – Resident Health Assessments

- This rule was revised with wording clarification.
- Each residential care facility is obligated to, on an annual basis, offer to each resident a vaccination against influenza and a vaccination against pneumococcal pneumonia as obligated by section 3721.041 of the Revised Code.





### ORC 3721.041(B)(1) – Influenza Vaccinations

Each home shall, on an annual basis, offer to each resident, in accordance with guidelines issued by the advisory committee, vaccination against influenza, unless a physician has determined that vaccination of the resident is medically inappropriate. The vaccine shall be of a form approved by the advisory committee that calendar year. A resident may refuse vaccination.





### Influenza Vaccines for People 65 and Older

### CDC recommends:

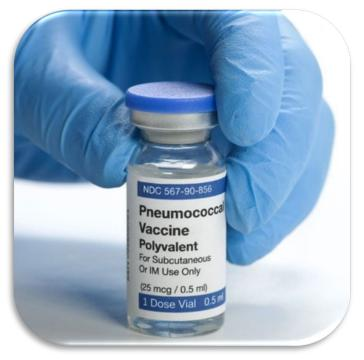
- Higher-dose flu vaccine.
- Adjuvanted flu vaccine.





#### ORC 3721.041(C) – Pneumococcal Vaccinations

Each home shall offer to each resident, in accordance with guidelines issued by the advisory committee, vaccination against pneumococcal pneumonia, unless the resident has already received such vaccination or a physician has determined that vaccination of the resident is medically inappropriate. Each vaccine shall be of a form approved by the advisory committee for that calendar year. A resident may refuse vaccination.



Source: Medscape



# Which Pneumococcal Vaccine Do I Give?

In the United States there are two kinds of vaccines recommended to help prevent pneumococcal disease:

- Pneumococcal conjugate vaccine (PCV15, PCV20 and PCV21).
- Pneumococcal polysaccharide vaccine (PPSV23).

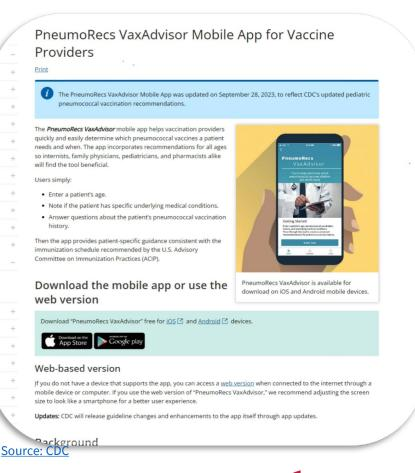




#### Pneumococcal Vaccine Guidance

The PneumoRecs VaxAdvisor mobile app helps vaccination providers quickly and easily determine pneumococcal vaccine need by entering the:

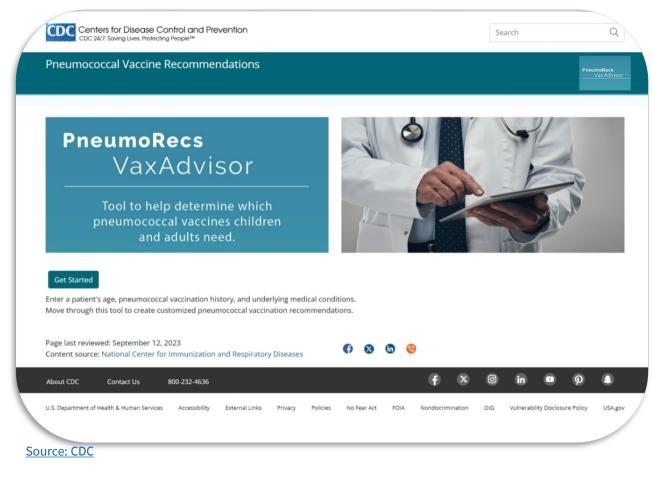
- Resident's age.
- Resident's underlying medical conditions.
- Resident's pneumococcal vaccination history.





#### Pneumococcal Vaccine Guidance (cont.)

- <u>PneumoRecs VaxAdvisor</u> <u>mobile app</u>.
- <u>PenumoRecs VaxAdvisor</u> <u>webpage</u>.





### Immunization Tracking Ideas

- <u>State of Ohio Impact Statewide Immunization Information</u> <u>System</u> (Impact SIIS) allows users to search for residents' vaccination history.
- **Resident Immunization Tracking Spreadsheet** allows users to track and audit influenza, pneumococcal and COVID-19 immunizations for residents.



### OAC 3701-16-12(C) – Infection Control

Each residential care facility **will** establish and implement appropriate written policies and procedures to assure a safe, sanitary, and comfortable environment for the residents and to control the development and transmission of infections and diseases. **Each residential care facility** is obligated to establish an infection prevention and control program to monitor compliance with the home's infection prevention and control policies and procedures, to prevent, investigate, and control infections in the home, to institute appropriate interventions, and ensure all staff are appropriately trained on the home's infection prevention and control protocol.



Source: wild iris medical education



# OAC 3701-16-12(C) (cont.)

Effective infection control program includes a/an:

- 1. Infection prevention and control designee (infection preventionist).
- 2. Tuberculosis control plan and risk assessment.
- 3. Written surveillance plan.
- 4. Written standards, policies, and procedures for the program.
- 5. Written standards, policies, and procedures pertaining to staff communicable/infectious diseases.
- 6. Hand hygiene procedures.
- Written standards, policies, and procedures for handling, storage, processing, and transport of laundry/linens.



#### OAC 3701-16-12(C)(1) – IP Designation & State Notification

- This rule was revised with wording clarification and additional guidance.
- Each residential care facility is **obligated to designate** one or more individuals as the infection prevention and control designee and provide that individuals name and contact information, including an electronic mail address, on an electronic system prescribed by the director no later than 10 days after hiring or appointing the individual and no later than 10 days after the individual's contact information changes or the designated individual is replaced.





# OAC 3701-16-12(C)(1) – IP Requirements

The infection control designee is responsible for the facility's infection prevention and control program and will have:

- (a) Completed **post-secondary education** in a health-related field including but not limited to medicine, nursing, medical technology, laboratory technology, public health, epidemiology, or biology;
- (b) Have **education, training, or experience** in infection control; and
- (c) Work at least part-time at the facility or hold a contract to provide infection prevention and control at least part-time at the facility.





## OAC 3701-16-12(C)(1) – IP Sharing

A residential care facility located in the same building as a nursing home, or on the same lot as a nursing home, **both of which** are owned and operated by the same entity, will be considered to have met this requirement if the nursing home has an infection prevention and control designee who is responsible for both the residential care facility and nursing home.





#### OAC 3701-16-12(C)(2) – TB Assessment/Plan

A tuberculosis risk assessment and control plan.

 A tuberculosis control plan that meets the standards set forth in rule 3701-15-03 of the Administrative Code.



#### Tuberculosis Risk Factors

#### KEY POINTS

- Anyone can get tuberculosis (TB), but some people are at higher risk than others.
- You can get TB even if you received the TB vaccine (also known as bacille Calmette-Guérin or BCG vaccine).
- If you are at risk for TB, talk with your health care provider about getting tested.

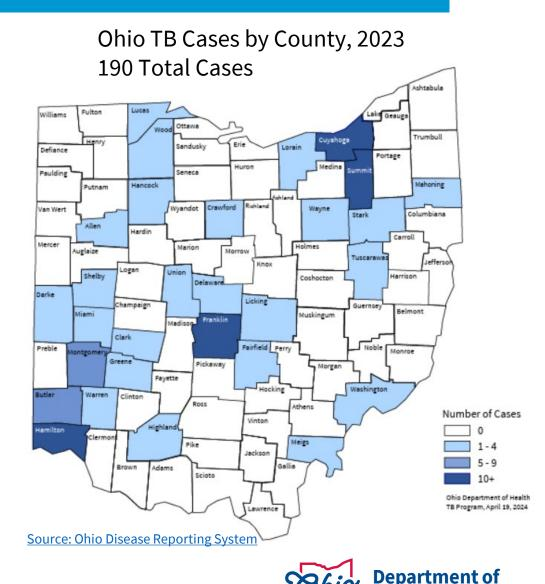


Source: CDC



## OAC 3701-15-03 (B) – TB Risk by Local Data

- (1) Decisions related to tuberculosis screening activities shall be based on local epidemiologic data identifying groups at risk of tuberculosis infection.
- (2) Healthcare agencies or other facilities shall consult with the local tuberculosis control unit before starting a tuberculosis screening program to ensure that adequate provisions are made for the evaluation and treatment of persons whose tuberculin skin test or blood assay for Mycobacterium tuberculosis (BAMT) are positive.
- <u>TBProgram@odh.ohio.gov</u>.



### OAC 3701-15-03 (C) – TB Exams

- (1) The standard examination method for identifying persons with **latent tuberculosis** infection is the Mantoux tuberculin skin test or BAMT.
- (2) The standard examination method for identifying persons with **active tuberculosis** includes:
  - $\circ$  (a) A medical history;
  - $\circ$  (b) A physical examination;
  - $\circ$  (c) A Mantoux tuberculin skin test, or BAMT;
  - $\circ$  (d) A chest radiograph;
  - (e) Specimens collected for bacteriologic or histologic examination.

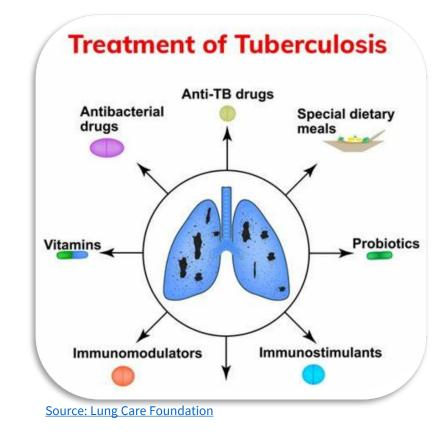


Source: medpagetoday



#### OAC 3701-15-03 (D) – TB Treatment

- (1) A specific treatment and monitoring plan shall be developed in collaboration with the local tuberculosis control unit within **one** week of the presumptive diagnosis.
- (2) The plan shall include a description of an approved course of therapy, the methods of assessing and ensuring adherence to the anti-tuberculosis regimen, and the methods of monitoring for adverse reactions.





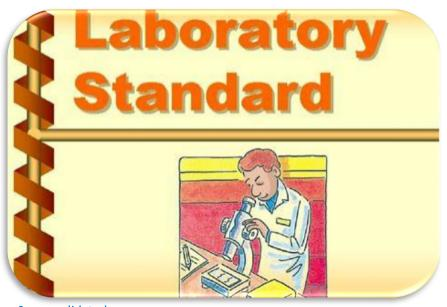
## OAC 3701-15-03 (E) – Preventing TB Spread

- (1) Local tuberculosis control units shall ensure that a complete and timely contact investigation is done for tuberculosis cases reported in the area served by the unit.
- (2) Local tuberculosis control units shall ensure that the services needed to evaluate, treat, and monitor tuberculosis patients are made available in each community, without regard to the patients' ability to pay for such services as specified in section 339.73 of the Revised Code.



#### OAC 3701-15-03 (F) – TB Laboratory Standards

- (1) Laboratories shall hold a "Clinical Laboratory Improvement Act" (CLIA) certificate of compliance or accreditation with a specialty in microbiology and a subspecialty in mycobacteriology.
- (2) Laboratories which do not meet the criteria specified in this paragraph will be considered unacceptable for the purpose of performing testing for tuberculosis.
- (3) Facilities which use out-of-state laboratories shall be held accountable for ensuring that the testing for tuberculosis meets the criteria as set out in this rule and in paragraph (A) of rule 3701-15-02 of the Administrative Code.



Source: slidetodoc



#### OAC 3701-16-12(C)(3) – Infection Surveillance Plan

A written surveillance plan outlining the activities for monitoring/tracking infections based on nationally-recognized surveillance criteria (such as McGeer criteria). The plan must:

- (a) Include a surveillance system that includes a data collection tool.
- (b) Uses surveillance data to:

 (i) Implement timely corrective action when a greater than expected number of healthcare-associated infections are detected; and

 (ii) Implement timely corrective actions when transmission of targeted MDROs (e.g., CRE, Candida auris) are detected.



#### OAC 3701-16-12(C)(4) – Program Standards/Policies/Procedures

Written standards, policies, and procedures for the program, which must include, but are not limited to:

- (a) Standard and transmission-based precautions to be followed to prevent spread of infections;
- (b) When and to whom possible incidents of communicable disease or infections should be reported;
- (c) When and how isolation should be used for a resident; including but not limited to:

 $_{\odot}$  (i) The type and duration of the isolation, depending upon the infectious agent or organism involved; and

 (ii) A requirement that the isolation should be the least restrictive possible for the resident under the circumstances.

#### **Ohio Reportable Infectious Diseases**

#### **Know Your ABCs:** Department of

A Quick Guide to Reportable Infectious **Diseases in Ohio** 

From the Ohio Administrative Code Chapter 3701-3; Effective August 1, 2019

Class A: Diseases of major public health concern because of the severity of disease or potential for epidemic spread – report immediately via telephone upon recognition that a case, a suspected case, or a positive laboratory result exists.				
Anthrax.     Botulism, foodborne.     Cholera.     Diphtheria.     Influenza A – novel virus     infection.	Measles.     Meningococcal disease.     Middle East Respiratory.     Syndrome (MERS).     Plague.     Rabies, human.	<ul> <li>Rubella (not congenital).</li> <li>Severe acute respiratory syndrome (SARS).</li> <li>Smallpox.</li> <li>Tularemia.</li> </ul>	<ul> <li>Viral hemorrhagic fever (VHF), including Ebola virus disease, Lassa fever, Marburg hemorrhagic fever, and Crimean-Congo hemorrhagic fever.</li> </ul>	

Any unexpected pattern of cases, suspected cases, deaths or increased incidence of any other disease of major public health concern, because of the severity of disease or potential for epidemic spread, which may indicate a newly recognized infectious agent, outbreak, epidemic, related public health hazard or act of bioterrorism.

#### Clase

79h

Health

	cern needing timely response beca kistence of a case, a suspected cas		
<ul> <li>Amebiasis.</li> <li>Arboviral neuroinvasive and non-neuroinvasive disease:</li> <li>Chikungunya virus infection.</li> <li>Eastern equine encephalitis virus disease.</li> <li>LaCrosse virus disease (other California serogroup virus disease).</li> <li>Powassan virus disease.</li> <li>St. Louis encephalitis virus disease.</li> <li>Western equine. encephalitis virus disease.</li> <li>West Nile virus infection.</li> <li>Western equine. encephalitis virus disease.</li> <li>Yellow fever.</li> <li>Zika virus infection.</li> <li>Other arthropod-borne diseases.</li> <li>Botulism.</li> <li>Infant.</li> <li>Wound.</li> <li>Brucellosis.</li> </ul>	<ul> <li>Campylobacteriosis.</li> <li>Candido auris.</li> <li>Carbapenemase-producing carbapenem-resistant Enterobacteriaceae (CP-CRE).</li> <li>CP-CRE tenterobacter spp.</li> <li>CP-CRE tesherichin coli:</li> <li>Chancroid.</li> <li>Chancroid.</li> <li>Chancroid.</li> <li>Chancroid.</li> <li>Creutzfeld-Jakob disease (CJD).</li> <li>Creutzfeld-Jakob disease (CJD).</li> <li>Cryclosporitais.</li> <li>Dengue.</li> <li>E. coli: 0157:H7 and Shiga toxin- producing E. coli (STEC).</li> <li>Ehrichiosis/anaplasmosis.</li> <li>Giardiasis.</li> <li>Giardiasis.</li> <li>Gonorrhea (Neisseria gonarrhaeae).</li> <li>Hatemophilus influenzae (invasive disease).</li> <li>Hantavirus.</li> </ul>	<ul> <li>Hepatitis A</li> <li>Hepatitis B (non-perinatal).</li> <li>Hepatitis B (non-perinatal).</li> <li>Hepatitis C (non-perinatal).</li> <li>Hepatitis C (non-perinatal).</li> <li>Hepatitis C (perinatal).</li> <li>Hepatitis D (delta hepatitis).</li> <li>Hepatitis E.</li> <li>Influenza-associated hospitalization.</li> <li>Influenza-associated pediatric mortality.</li> <li>Legionnaires' disease.</li> <li>Leptosylirosis.</li> <li>Listeriosis.</li> <li>Hyme disease.</li> <li>Malaria.</li> <li>Meningitis: <ul> <li>Aspetic (viral).</li> <li>Bacterial.</li> <li>Mumps.</li> <li>Pertussis.</li> <li>Policmyelitis (including vaccine-associated cases).</li> <li>Pittacosis.</li> <li>Q fever.</li> <li>Rubelial (congenital).</li> </ul> </li> </ul>	<ul> <li>Salmonella Typhi infection (typhoid fever).</li> <li>Salmonellosis.</li> <li>Shipellosis.</li> <li>Spotted Fever Rickettsiosis, including Rocky Mountain spotted fever (RMSF).</li> <li>Staphylococcus aureus, with resistance to vancomycin (VRSA, VISA).</li> <li>Straphococcal disease, group A, invasive (IGAS).</li> <li>Streptococccal disease, group B, in newborn.</li> <li>Streptococcal disease, group B, in newborn.</li> <li>Streptococcal disease. (SP).</li> <li>Streptococcal disease (ISP).</li> <li>Streptococcal disease (ISP).</li> <li>Streptococcal disease (ISP).</li> <li>Tretanus.</li> <li>Toxic shock syndrome (TSS).</li> <li>Tuberculosis (IB), including multi-drug resistant tuberculosis (MDR-TB).</li> <li>Varicella.</li> <li>Vibriosis.</li> <li>Yersiniosis.</li> </ul>

#### Class C:

Outbreaks Community Healthcare-associated Waterborne Foodborne. Institutional. Zoonotic.

NOTE: Cases of AIDS (acquired immune deficiency syndrome), AIDS-related conditions, HIV (human immunodeficiency virus) infection, perinatal exposure to HIV, all CD4 T-lymphocyte counts and all tests used to diagnose HIV must be reported on forms and in a manner prescribed by the Director.

#### **Department of**

#### Know Your ABCs: Alphabetical Order

Effective August 1, 2019

Class

С

в

Α В

В B В Α В Α В В В A В в В в В В В в B В В

Name	Class	Name
Amebiasis	в	Measles
Anthrax	A	Meningitis, aseptic (viral)
Arboviral neuroinvasive and non-neuroinvasive disease	В	Meningitis, bacterial
Babesiosis	в	Meningpcoccal disease
Botulism, foodborne	A	MERS
Botulism, infant	В	Mumps
Botulism, wound	В	Other arthropod-borne diseases
Brucellosis	в	Outbreaks: community, foodborne, healthcare-associated
Campylobacteriosis	в	institutional, waterborne, zoonotic
Candida auris	в	Pertussis
Carbapenemase-producing carbapenem-resistant Enterobacteriaceae (CP-CRE)	в	Plague Poliomyelitis (including vaccine-associated cases)
Chancroid	в	Powassan virus disease
Chlamydia trachomatis infections	в	Psittacosis
Chikungunya	B	O fever
Chikungunya	A	Rabies, human
Coccidioidomycosis	B	
Creutzfeldt-Jakob disease (CJD)	В	Rubella (congenital)
	в	Rubella (not congenital)
Cryptosporidiosis	В	Salmonella Paratyphi infection
Cyclosporiasis		Salmonella Typhi infection (typhoid fever)
Dengue	В	Salmonellosis
Diphtheria	AB	Severe acute respiratory syndrome (SARS)
E. coli 0157:H7 and Shiga toxin-producing E. coli (STEC)	в	Shigellosis
Eastern equine encephalitis virus disease		Smallpox
Ehrlichiosis/Anaplasmosis	В	Spotted Fever Rickettsiosis, including Rocky Mountain spotted fever (RMSF)
Giardiasis	B	St. Louis encephalitis virus disease
Gonorrhea (Neisseria gonorrhoeae)		Staphylococcus aureus, with resistance or intermediate
Haemophilus influenzae (invasive disease)	В	resistance to vancomycin (VRSA, VISA)
Hantavirus	B	Streptococcal disease, group A, invasive (IGAS)
Hemolytic uremic syndrome (HUS)		Streptococcal disease, group B, in newborn
Hepatitis A	В	Streptococcal toxic shock syndrome (STSS)
Hepatitis B (non-perinatal)	В	Streptococcus pneumoniae, invasive disease (ISP)
Hepatitis B (perinatal)	В	Syphilis
Hepatitis C (non-perinatal)	В	Tetanus
Hepatitis C (perinatal)	В	Taxic shock syndrome
Hepatitis D (delta hepatitis)	В	Trichinellosis
Hepatitis E Influenza A – novel virus	B A	Tuberculosis (TB), including multi-drug resistant tuberculo (MDR-TB)
Influenza-associated hospitalization	в	Tularemia
Influenza-associated pediatric mortality	В	Varicella
LaCrosse virus disease (other California serogroup virus disease)	в	Vibriosis
Legionnaires' disease	в	Viral hemorrhagic fever (VHF)
Leprosy (Hansen disease)	в	West Nile virus infection
Leptospirosis	в	Western equine encephalitis virus disease
Listeriosis	в	Yellow fever
Lyme disease	в	Yersiniosis

#### Know Your ABCs: A Quick Guide to Reportable Infectious Diseases in Ohio | Ohio Department of Health



### OAC 3701-16-12(C)(5) - Infected Employee

Written standards, policies, and procedures under which the facility will prohibit employees with a communicable disease or infected skin lesions from direct contact with residents or their food, if direct contact will transmit the disease.



Source: medscape



# OAC 3701-16-12(C)(6) – Hand Hygiene

The hand hygiene procedures to be followed by staff involved in direct resident contact, including, but not limited to:

- (a) Washing hands for twenty seconds with soap and water; or
- (b) Cleaning of hands with an alcohol-based product used according to manufacturer's directions or other alternative methods accepted by the United States Centers for Disease Control and Prevention or U.S.
   Food and Drug Administration, as being an effective alternative, or handwashing with soap and water.



<u>Source: torkusa</u>



# OAC 3701-16-12(C)(7) - Laundry

Written standards, policies, and procedures for laundry to ensure personnel handle, store, process, and transport linens so as to prevent the spread of infection including:

- (a) Handling soiled laundry as little as possible;
- (b) Placing of laundry that is wet or soiled with body substances in impervious bags that are secured to prevent spillage; and
- (c) Wearing of impervious gloves and impervious gowns by individuals performing laundry services, and, if handling soiled or wet laundry on the unit, the wearing of gloves and, if appropriate, other personal protective equipment.





#### OAC 3701-16-12(D) – Water Management Program (WMP)

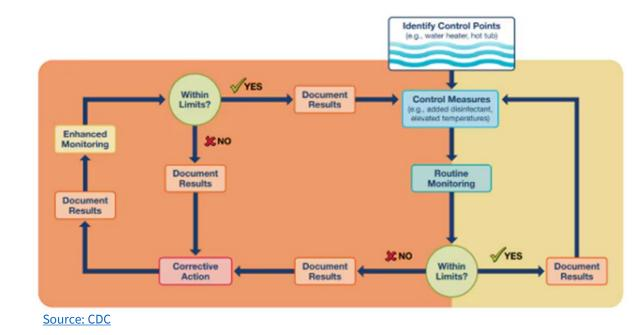
#### This rule is new.

 Each residential care facility will establish and implement an effective water management program to identify hazardous conditions, and take steps to manage the risk of occurrence and transmission of waterborne pathogens, including but not limited to *Legionella*, in building water systems in accordance with guidance from the United States Centers for Disease Control and Prevention (available at <u>Overview of Water Management Programs | Control Legionella | CDC</u>) and recommendations of the United States Centers for Disease Control and Prevention healthcare infection control practices advisory committee, "Environmental Infection Control Guidelines" (2019) or its successors.



### OAC 3701-16-12(D) – WMP Overview

- Many buildings need a water management program (WMP) for their building water system or specific devices.
- WMPs identify hazardous conditions and outline steps to minimize the health impact of waterborne pathogens.



• Developing and maintaining a WMP is a multi-step process that requires continuous review.



#### OAC 3701-16-12(D) – Principles of Effective WMP

- Ensuring adequate disinfection.
- Maintaining devices to prevent a habitat and nutrition for *Legionella* which includes decreasing:
  - $\circ$  Sediment.
  - $\circ$  Scale.
  - o Corrosion.
  - ○Biofilm.



Source: cassplumbing



### OAC 3701-16-12(D) – WMP Principles (cont.)

- Maintaining water temperatures to limit *Legionella* growth. (CDC reports favorable range for Legionella growth is 77 to 113 degrees Fahrenheit and may grow at temperatures as low as 68 degrees Fahrenheit.)
- Preventing water stagnation.
- Once established, WMPs require regular monitoring of key areas for potentially hazardous conditions. The programs use predetermined responses to respond when control measures aren't met.



#### OAC 3701-16-12(E) – Adult Day Care Program

This rule is new as of July 12, 2024.

• If the residential care facility provides an adult day care program which is located, or shares space, within the same building as the residential care facility, shares staff between the program and the facility, or where the day care participants at any time intermingle with residents of the facility, the requirements of this rule are also applicable to participants of the adult day care program.



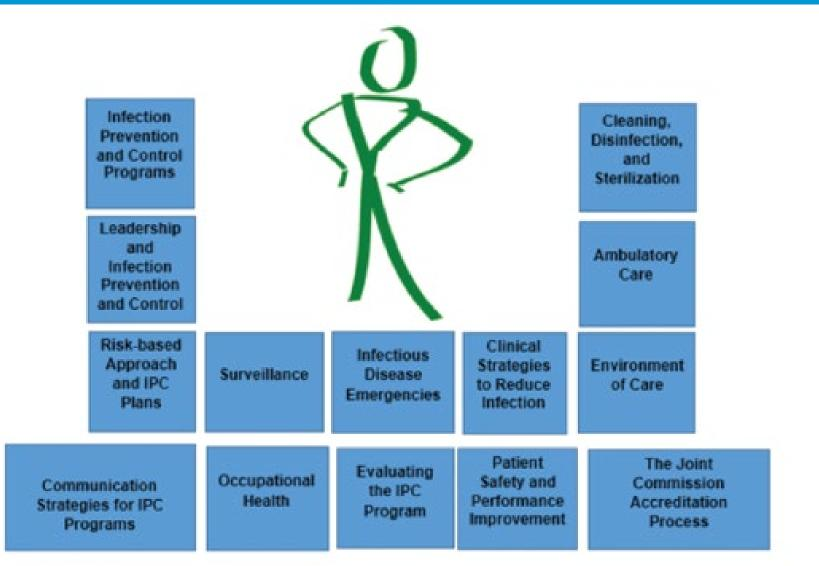
Source: seniorresource



# Elements of an Infection Prevention and Control (IPC) Plan



#### **Elements of an IPC Plan**





Source: APIC and The Joint Commission

## **Elements of an IPC Plan**

- Infection prevention risk assessment.
- Description of IPC Program.
- Goals and objectives.
- Strategies to reduce risks for each goal.
- Surveillance.

- TB exposure control plan.
- Bloodborne pathogens exposure control plan.
- Performance improvement.
- Emergency management and planning.
- Annual evaluation process.



#### **Facility Infection Prevention Risk Assessment**

- Use a template, such as the IPC <u>Risk Assessment spreadsheet</u> from the CDC and this <u>ambulatory surgical center template</u> from the Association for Professionals in Infection Control and Epidemiology.
- Addresses:
  - $\odot$  Size of facility.
  - $\circ$  Type of facility.
  - $\odot$  Scope of services.
  - $\odot$  Community and populations served.
  - $\odot$  Care and IPC practices.
  - $\odot$  Emergency management.
  - Personnel Infection preventionist must have infection prevention education.
- List prioritized risks.



#### **Facility Infection Prevention Risk Assessment**

Risk Assessment for the Infection Surveillance, Prevention and Control (ISPC) Program

Year: 20\_\_\_\_

Organization Name: \_\_\_\_\_

Date of Report: \_\_\_\_\_

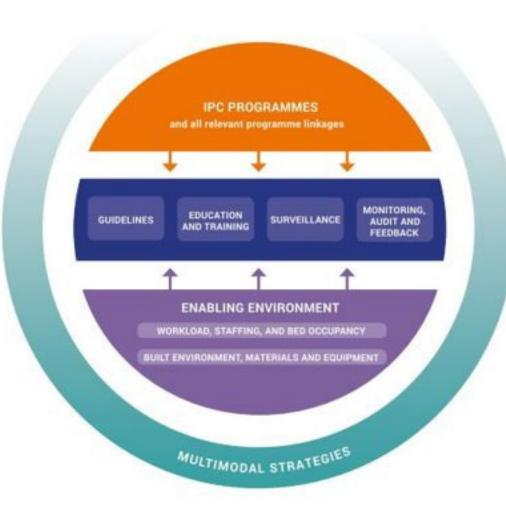
Event or Condition	ofe	What is potential impact of event/condition on patients and staff?				atispr event/c occu	obabili onditic rring?	on	What is organization's preparedness to deal with this event/condition?				Numerical risk level
		Med (2)	Low (1)	None (0)	High (3)	Med (2)	Low (1)	None (0)	None (3)	Poor (2)	Fair (1)	Good (0)	Total
COMMUNITY & POPULATIONS SERVED:													
EMERGING INFECTIOUS DISEASE													
POTENTIAL FOR SPECIFIC INFECTION:		I	I	1		1	1	1	1	1	1		1



## **Description of IPC Program**

#### Should include:

- Authority.
- Scope must be organization wide.
- Personnel e.g., number and qualifications.
- Resources.





#### **Goals and Objectives**

- Should be identified from:
  - $\circ$  IPC events or failures.
  - Areas identified from IPC risk assessment.
- Each broad goal has its own description.
- At least one specific, measurable objective for each goal.
  - SMART goals.
  - Who, what, when, where, how.



Target a specific area for improvement.

Measurable

Quantify or suggest an indicator of progress for measurable goals.

#### Specify who will do it and how.

#### Realistic

State what results can realistically be achieved, given available resources.

#### **Time-Related**

Specify the target date or general time frame when the result(s) can be achieved.



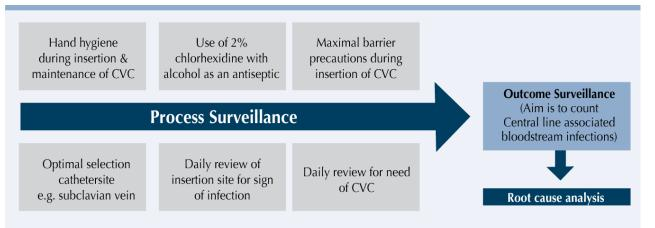
## **Strategies to Reduce Risk for Each Goal**

- Address interventions associated with:
  - $\circ$  Procedures.
  - $\circ$  Devices.
  - $\circ$  Medical equipment.
- Update policies and procedures (e.g., employee health).
- Identify environmental issues (e.g., cleaning schedules).
- Provide infection prevention training to personnel.



## Surveillance

- Surveillance is a standardized method of collecting and reviewing data.
- Use risk assessment.
- Focus on high-volume, high risk, and known problem procedures.
- Plan and description of monitored indicators.
  - $\circ\,$  Outcome measures.
  - Process measures.
  - Antimicrobial resistant organisms.
  - Communicable disease reporting to health department.
  - $\circ$  Outbreak investigation plan.
  - $\circ$  Antibiogram.
  - $\,\circ\,$  Reporting (to whom sent and how often).



#### Figure 1. The difference between process and outcome surveillance

Adapted with modifications from Damani NN. Manual of Infection Prevention and Control. 3rd edn. Oxford: Oxford University Press, 2012.



#### **TB Exposure Control Plan**

09/27/2006

Centers for Disease Control and Prevention Division of Tuberculosis Elimination

#### Appendix B. Tuberculosis (TB) risk assessment worksheet

This model worksheet should be considered for use in performing TB risk assessments for healthcare facilities and nontraditional facility-based settings. Facilities with more than one type of setting will need to apply this table to each setting.

Scoring  $\sqrt{\text{ or } Y} = \text{Yes}$  X or N = No NA = Not Applicable

#### 1. Incidence of TB

1. Inclucince of 115	
What is the incidence of TB in your community (county or region served by the health-care setting), and how does it compare with the state and national average? What is the incidence of TB in your facility and specific settings and how do those rates compare? (Incidence is the number of TB cases in your community the previous year. A rate of TB cases per 100,000 persons should be obtained for comparison.)* This information can be obtained from the state or local health department.	Community rate State rate National rate Facility rate Department 1 rate Department 2 rate Department 3 rate
Are patients with suspected or confirmed TB disease encountered in your setting (inpatient and outpatient)?	Yes No
If yes, how many patients with suspected and confirmed TB disease are treated in your health-care setting in 1 year (inpatient and outpatient)? Review laboratory data, infection-control records, and databases containing discharge diagnoses.	Year No. patients Suspected Confirmed 1 year ago 2 years ago 5 years ago
If no, does your health-care setting have a plan for the triage of patients with suspected or confirmed TB disease?	Yes No
Currently, does your health-care setting have a cluster of persons with confirmed TB disease that might be a result of ongoing transmission of <i>Mycobacterium tuberculosis</i> within your setting (inpatient and outpatient)?	Yes No

#### 2. Risk Classification

2. Risk Classification	
Inpatient settings	
How many inpatient beds are in your inpatient setting?	
How many patients with TB disease are encountered in the inpatient setting in 1	Previous year
year? Review laboratory data, infection-control records, and databases	5 years ago
containing discharge diagnoses.	
Depending on the number of beds and TB patients encountered in 1 year, what	o Low risk
is the risk classification for your inpatient setting? (See Appendix C.)	o Medium risk
	<ul> <li>Potential ongoing</li> </ul>
	transmission
Does your health-care setting have a plan for the triage of patients with	Yes No
suspected or confirmed TB disease?	
Outpatient settings	
How many TB patients are evaluated at your outpatient setting in 1 year?	Previous year
Review laboratory data, infection-control records, and databases containing	5 years ago
discharge diagnoses.	
Is your health-care setting a TB clinic?	Yes No
(If yes, a classification of at least medium risk is recommended.)	
Does evidence exist that a high incidence of TB disease has been observed in	Yes No
the community that the health-care setting serves?	
Does evidence exist of person-to-person transmission of M. tuberculosis in the	Yes No
health-care setting? (Use information from case reports. Determine if any	
tuberculin skin test [TST] or blood assay for M. tuberculosis [BAMT]	
conversions have occurred among health-care workers [HCWs]).	
Does evidence exist that ongoing or unresolved health-care-associated	Yes No

- Use risk assessment.
- Plan to reduce risk of transmission.
- Consider using CDC's evaluation tool.



#### Bloodborne Pathogens Exposure Control Plan

- Sharps safety and injury prevention.
- Plan to address exposure or injury.
- Log of sharps injuries/ bloodborne pathogen exposures.

#### 5 WAYS TO PREVENT SHARPS AND NEEDLESTICK INJURIES

- **1** Plan safe handling and disposal before any procedure.
- **2** Use safe and effective needle alternatives when available.
- **8** Activate the device's safety features.
- Immediately dispose of contaminated needles in OSHA-compliant sharps containers.
- **6** Complete bloodborne pathogens training.



#### osha.gov/sharps



## **Emergency Management and Planning**

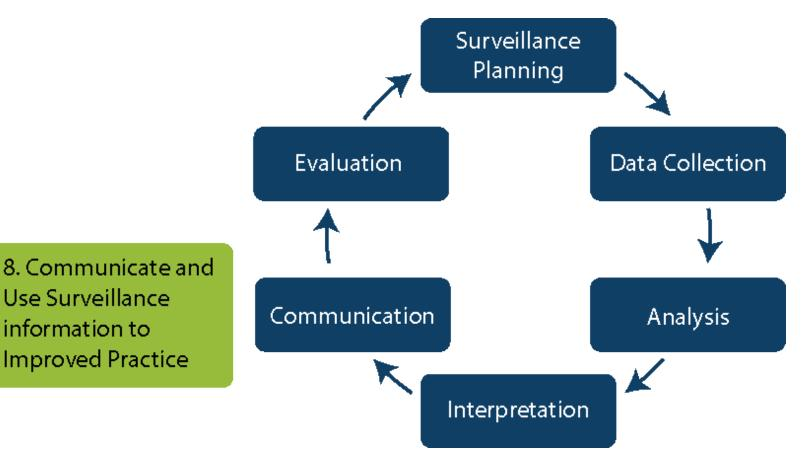
- Resource allocation.
- Crisis staffing models.
- Roles in various types of emergencies (internal vs external).

	cility Name										
CONSIDERATIONS FOR COMPLETING THE ANALYSIS FORMS											
1) Change "Facility Name" at the top of this Instruction Tab to populate your facilit											
2) Facilities using this tool shall complete each worksheet as it pertains to their org											
<ol> <li>When completing the individual risk tabs (Natural, Technological, Human):</li> </ol>	AMERICAN HEALTH CARE AS	SOCIATIO									
- Complete all worksheets, including Natural, Technological, and Human											
- If a hazard does not pertain to you (e.g., "volcanic eruption", "mass casualty") sin	ply score the "probablity" as a zero (0)										
Assume each event occurs at the worst possible time (e.g, during peak census, low											
4) The Facility Summary tab will automatically provide general overall relative risk											
5) The Top 10 Hazards tab will automatically provide the Top Ten by risk type (Nat	ral, Tech or Human) and the Top Ten Overall .										
6) These top relative risks will help to determine priorities for mitigation efforts, pl	nning efforts and / or needed exercises or training.										
6) These top relative risks will help to determine priorities for mitigation efforts, pl	anning efforts and / or needed exercises or training.										
6) These top relative risks will help to determine priorities for mitigation efforts, pl Issues to consider for <b>probability</b> include, but are not limited to:	Inning efforts and / or needed exercises or training.										
Issues to consider for <b>probability</b> include, but are not limited to:	Issues to consider for <b>preparedness</b> include, but are not limited to:										
Issues to consider for <b>probability</b> include, but are not limited to: Known Risk	Issues to consider for <b>preparedness</b> include, but are not limited to: Status of current plans										
Issues to consider for <b>probability</b> include, but are not limited to: Known Risk	Issues to consider for <b>preparedness</b> include, but are not limited to: > Status of current plans > Frequency of drills										
Issues to consider for <b>probability</b> include, but are not limited to: Known Risk Historical Data (10 Year Time Frame)	Issues to consider for <b>preparedness</b> include, but are not limited to: > Status of current plans > Frequency of drills > Training and implementation status										
Issues to consider for <b>probability</b> include, but are not limited to: Known Risk Historical Data (10 Year Time Frame) Issues to consider for <b>human impact</b> include, but are not limited to:	Issues to consider for <b>preparedness</b> include, but are not limited to: > Status of current plans > Frequency of drills > Training and implementation status > Insurance	0:									
Issues to consider for <b>probability</b> include, but are not limited to: > Known Risk > Historical Data (10 Year Time Frame) Issues to consider for <b>human impact</b> include, but are not limited to: > Acuity and volume of injury/death to staff, residents, & visitors	Issues to consider for <b>preparedness</b> include, but are not limited to: > Status of current plans > Frequency of drills > Training and implementation status > Insurance > Availability of alternate sources for critical supplies/services	0:									
Issues to consider for <b>probability</b> include, but are not limited to: > Known Risk > Historical Data (10 Year Time Frame) Issues to consider for <b>human impact</b> include, but are not limited to: > Acuity and volume of injury/death to staff, residents, & visitors Issues to consider for <b>property impact</b> include, but are not limited to:	Issues to consider for <b>preparedness</b> include, but are not limited to: > Status of current plans > Frequency of drills > Training and implementation status > Insurance > Availability of alternate sources for critical supplies/services Issues to consider for <b>internal resources</b> include, but are not limited t	0:									
Issues to consider for <b>probability</b> include, but are not limited to: > Known Risk > Historical Data (10 Year Time Frame) Issues to consider for <b>human impact</b> include, but are not limited to: > Acuity and volume of injury/death to staff, residents, & visitors Issues to consider for <b>property impact</b> include, but are not limited to: > Cost to replace	Issues to consider for <b>preparedness</b> include, but are not limited to: > Status of current plans > Frequency of drills > Training and implementation status > Insurance > Availability of alternate sources for critical supplies/services Issues to consider for <b>internal resources</b> include, but are not limited t > Types of supplies on hand/will they meet need?	0:									



## **Performance Improvement**

- Goals and measurable objectives.
- Should include staff involvement, such as what goals are being monitored and why the indicators were chosen.





#### **Annual Evaluation Process**

Guidance for Performing Failure Mode and Effects Analysis with Performance Improvement Projects



Overview: Failure Mode and Effects Analysis (FMEA) is a structured way to identify and address potential problems, or failures and their resulting effects on the system or process before an adverse event occurs. In comparison, root cause analysis (RCA) is a structured way to address problems after they occur. FMEA involves identifying and eliminating process failures for the purpose of preventing an undesirable event.

When to use FMEA: FMEA is effective in evaluating both new and existing processes and systems. For new processes, it identifies potential bottlenecks or unintended consequences prior to implementation. It is also helpful for evaluating an existing system or process to understand how proposed changes will impact the system. Once you have identified what changes need to be made to the process or system, the steps you follow are those you would use in any type of PIP.

Directions: Use this guide to walk through FMEA. FMEA is a tool that will allow nursing homes to proactively identify and reduce potential failures within an existing or a proposed process. FMEA is very similar to what most people do every day. We try to anticipate what might go wrong and do what we can to prevent this from happening or minimize the effects. For instance, before leaving your home for work, you listen to the radio or television to find out where there may be traffic jams or delays in public transportation. By knowing if there are problems on the road, you can make changes to your driving route or mode of transportation to ensure you get to work on time. By knowing what might go wrong, you can make changes that reduce or prevent something from going wrong.

Facilities accredited by the Joint Commission or in states with regulations governing completion of FMEAs should refer to those requirements to be sure all necessary steps are followed.

Below is a quick overview of the steps of FMEA.

Steps	Explanation
1. Select a process to analyze	Choose a process that is known to be problematic in your facility or
	one that is known to be problematic in many facilities.
2. Charter and select team facilitator	Leadership should provide a project charter to launch the team. The
and team members	facilitator is appointed by leadership. Team members are people who
	are directly involved in the process to be analyzed.
<ol><li>Describe the process</li></ol>	Clearly define the process steps so that everyone on the team knows
	what is being analyzed.
<ol><li>Identify what could go wrong</li></ol>	Here is where the people directly involved in the process describe the
during each step of the process	problems that can or do occur.
5. Pick which problems to work on	The focus of improvements will be on those problems that happen
eliminating	quite often and/or or have a significant impact on resident safety
	when they do occasionally occur.
6. Design and implement changes to	The team determines how best to change the process to reduce the
reduce or prevent problems	risk of residents being harmed.
7. Measure the success of process	Like all improvement projects, the success of improvement actions is
changes	evaluated.

- Use measurable objectives to evaluate the program.
- Add or delete monitored items depending on outcomes.
- Root Cause Analysis (RCA) versus Failure Mode and Effect Analysis (FMEA).



Disclaimer: Use of this tool is not mandated by CMS, nor does its completion ensure regulatory compliance.

# Outbreak Management



#### **Before an Outbreak Occurs**

- Conduct active, daily surveillance and monitoring.
- Offer appropriate vaccines to staff and residents.
- Offer education to staff and residents regarding IPC.
- Perform testing for communicable diseases based on signs and symptoms when appropriate.



#### **Prevention Measures**

- Vaccinations.
- Hand hygiene.
- Respiratory etiquette.
- Environmental cleaning.
- Air exchanges and filtration.
- Crowding reduction.



# Identifying an Outbreak

- Identification of one case of a Class A disease (think Know Your ABCs).
- Identification of any unusual pattern of cases or deaths are to be reported immediately.
- Identification of two or more cases of a communicable disease, identified within the communicable period.

 Example: Two or more cases of laboratory-confirmed influenza within seven days of each other.



# Identifying an Outbreak (cont.)

- Maintain line list of affected and exposed individuals.
- Implement daily active surveillance for illness, such as acute respiratory illnesses, among residents, healthcare personnel, and visitors to the facility.
- Report outbreaks to the local health department within one business day of identifying an outbreak.



#### **Control Measures**

- Implement transmission-based precautions based on CDC's <u>Appendix A</u>.
- Isolation versus quarantine.
- Cohort residents, if possible.
- Provide treatment as appropriate.
- Identify exposed individuals through contact tracing, offer prophylactic treatment if indicated.



## **Additional Prevention and Control Measures**

- Monitor healthcare personnel absenteeism due to symptoms and exclude those with like-symptoms to the outbreak identified.
  - Example: If a healthcare team member presents with cough and fever, they should be excluded from work until at least 24 hours after resolution of fever without fever-reducing medications.
  - Example: Food safety differences between healthcare staff and food service staff regarding gastrointestinal or diarrheal illnesses.
- Consider healthcare personnel assignments and restrict movement from areas of facility having illness to areas not affected by the outbreak.

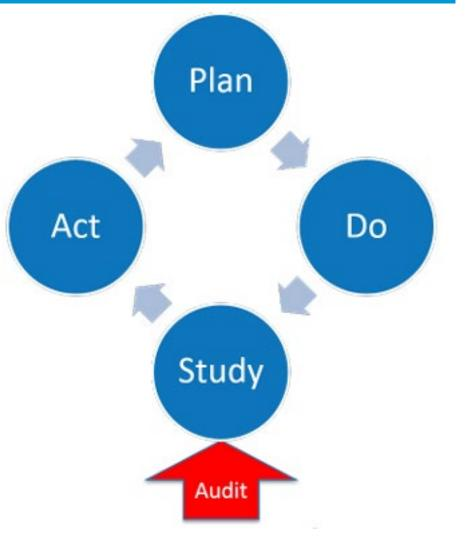


# **IPC** Audits



## **The Role of Audits**

- Provides opportunity for an objective review of specific practices.
- In healthcare, audits measure healthcare personnel's adherence with standards and processes designed to improve patient care.
- Effectively implemented audits provide valuable information for improvement.





#### **Competency Audits versus Observational Audits**

#### **Competency/Skill Check**

- Demonstrates staff knowledge of proper task performance.
- Staff is aware of the observation.
- Education and training is provided first.
- Conducted during scheduled education, such as orientation or skills fair.
- Feedback provided in real time and can still be marked as 'met'.



#### **Competency Audits versus Observational Audits**

#### **Observational Audits**

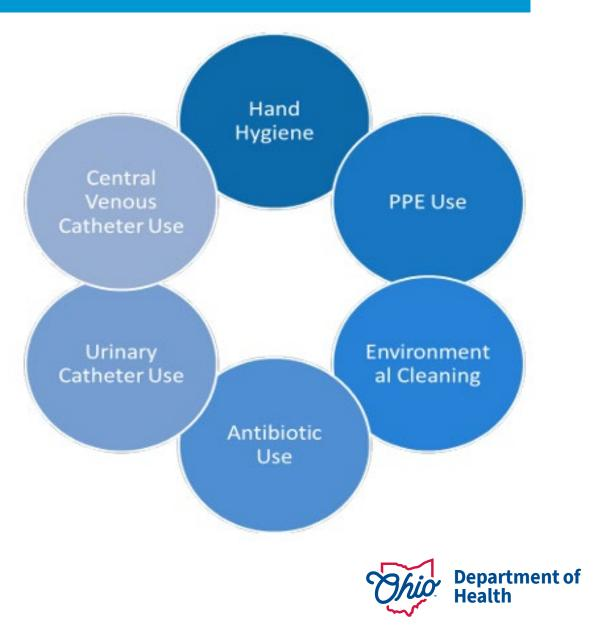
- Obtains data about actual task performance and process gaps that can be used to inform quality improvement activity.
- Staff are not aware of observation.
- Review of policy or procedure is not completed prior to observation.
- Performed 'regularly' as defined by the facility.
- Feedback provided in real time can be provided to avoid potential infection prevention error but is marked as 'not met'.



# **Planning the Audit Process**

- What process should be assessed?
  - Hand hygiene, PPE, wound care, medical device care and use, antimicrobial use, etc.
- What resources are available to use?
  - Direct observation, chart review, questionnaires, etc.
- How will you share audit results?

 During quality meetings or IPC program meetings, send to senior management.



## **Preparing for the Audit**



Standard Precautions: Observation of Hand Hygiene Provision of Supplies

Instructions: Observe patient care areas or areas outside of patient rooms. For each category, record the observation. In the column on the right, sum (across) the total number of "Yes" and the total number of observations ("Yes" + "No"). Sum all categories (down) for overall performance.

Standard Precautions: Observation Categories		Room		Room		Room		Room		Room		Summary of Observations	
			1		2		3		4		5	Yes	Total Observed
1	Are functioning sinks readily accessible in the patient care area?		Yes No										
2	Are all handwashing supplies, such as soap and paper towels, available?		Yes No										
3	Is the sink area clean and dry?		Yes No										
4	Are any clean patient care supplies on the counter within a splash-zone of the sink?		Yes No		Yes No		Yes No		Yes No	0	Yes No		
5	Are signs promoting hand hygiene displayed in the area?		Yes No										
6	Are alcohol dispensers readily accessible?		Yes No										
7	Are alcohol dispensers filled and working properly?		Yes No										
Tot	al YES and TOTAL OBSERVED												

- Choose an audit tool.
- Train the observer.

4

- Choose the sample size (number of observations).
- Choose the location (unit/floor/shift).
- Define frequency of audits.



# **Using Audit Results to Drive Improvement**

- Create your plan for improvement.
- Implement interventions.
- Audit processes to study impact.
- Modify or re-educate if needed.





# BOSC Survey Statistics and Common Findings



## BOSC Statistics: July 12 – Dec. 31, 2024

R392 (Infection Prevention/Control Designee): **17** times.

R393 (Tuberculosis Control Plan): **25** times.

R395 (Infection Control Written Standards/Policies/Procedures): **Two** times.

R397 (Hand Hygiene): 23 times.

R398 (Laundry): Two times.

R399 (Water Management Program): **Four** times.

R400 (Adult Day Care): Seven times.





## **Common R393 Citation Findings & Solutions**

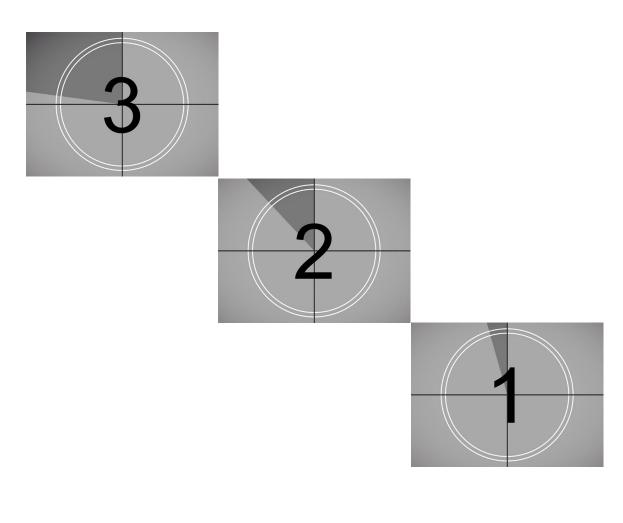
- **Finding:** Employee two-step TB skin tests were not completed prior to providing care and services to residents.
  - Solution: Develop a tracking system for employee TB skin testing in the facility to ensure each employee is properly tested and negative prior to providing care to residents.
- Finding: TB risk assessment was not completed annually.

 Solution: Develop a tracking system for TB risk assessments to be completed annually (e.g. Jan. 1).



#### Three, Two, One of Infection Prevention/Control

- Three reasons why proper infection prevention/control is important.
- Two things your facility is doing correctly regarding infection prevention/control.
- One area your facility needs assistance with regarding infection prevention/control.







#### PREP

PREP@odh.ohio.gov ODH.OHIO.GOV/PREP Bureau of Survey and Certification: (614) 466-3543

#### Healthcare Associated Infections/Antimicrobial Resistance Program

Bureau of Infectious Diseases (614) 995-5599 HAIAR@odh.ohio.gov





# **Chio** Department of Health